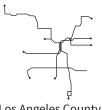
# GRADING CALIFORNIA'S RAIL TRANSIT STATION AREAS



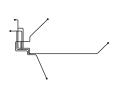
next10.org

How well do California's rail transit station areas encourage transit ridership, connect to amenities, and create walkable, equitable, and thriving locales?

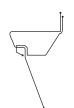
Based on factors like these, authors at the University of California, Berkeley School of Law (CLEE) published new research that grades 489 total neighborhoods within 1/2-mile radius of the rail transit stations in:



Los Angeles County Metro Rail (METRO)



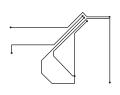
Sacramento Regional Transit (RT)



San Diego Metropolitan Transit System (MTS)



San Francisco Bay Area Rapid Transit (BART)



San Francisco Municipal Railway (MUNI)



Santa Clara Valley Transportation Authority (VTA)

#### Why grade these neighborhoods?

The most effective rail systems with the highest ridership serve significant concentrations of jobs, retail, services, and housing around the stations and along the corridors they travel, particularly those within one-half mile of the station.

Grades are assigned based on percentage rankings, graded on a statewide curve within three place types.

A+ > 95%	B+ > 70%	C+>45%
A > 80%	B > 55%	C >30%
A- > 75%	B- > 50%	C->25%
D+>20% D > 5% D- > 2%	F > 0%	

### **How the Scoring Works:**

Grades are determined by dividing rail transit stations based on three place types (residential, mixed, and employment), based on their performance on eleven key indicators, such as the percentage of residents and workers who use transit, the sum or jobs and households per acre, and the walkability of the area as determined by Walk Score.®

#### **Best and Worst Performing Stations Per Region**

AGENCY	AVE GRADE	BEST STATION	WORST STATION
		Market St & Church St	Third St & Marin
SF MUNI	В	Market St & 7th St	46th Ave and
		Market St & New Montgomery St	Vicente St
BART		24th St. Mission	SFO Airport
	B-	Civic Center/UN Plaza	South San Francisco
		Montgomery St.	North Concord / Martinez
LA Metro Rail		Westlake/MacArthur Park	Wardlow Station
	С	Wilshire / Vermont	Del Amo
			Willow
Sacramento RT		7th St and K St	Longview Dr and I-80
	С		Fruitridge Rd
			Roseville Road and I-80
San Diego MTS		12th & Imperial Transit Center	Massachusetts Ave Station
	C-		Gillespie Field Station
			Fenton Parkway Station
Santa Clara VTA	C-	Japantown/Ayer Station	Middlefield Station



Residential

Mixed

Employment

Employment



# **Best performing stations:**

Westlake / MacArthur Park Hollywood / Western Wilshire / Normandie Mariachi Plaza / Boyle Heights Wilshire / Vermont Vermont / Beverly

# **Worst performing stations:**

Mixed

Wardlow Station Del Amo Willow

Residential

# LOS ANGELES COUNTY METRO RAIL (METRO) ALL STATIONS

СІТҮ	LINE	STATION	RAW SCORE	FINAL GRADE
Los Angeles	Red Line	Westlake / McArthur Park Station	88.20	A
Los Angeles	Red Line	Hollywood / Western Station	85.30	Α
Los Angeles	Purple Line	Wilshire / Western Station	83.20	A
Los Angeles	Gold Line	Maraichi Plaza / Boyle Heights Station	82.40	A
Los Angeles	Red Line	Vermont / Beverly Station	80.90	A
Los Angeles	Gold Line	Soto Station	80.80	A
Los Angeles	Purple Line	Wilshire / Vermont Station	77.90	Α
Los Angeles	Purple Line	Wilshire / Normandie Station	75.80	Α
Los Angeles	Gold Line	Chinatown Station	75.10	Α
Los Angeles	Blue Line	Grand Station	74.50	Α
Los Angeles	Red Line	Hollywood / Highland Station	73.20	A
Los Angeles	Red Line	7th Street / Metro Center Station	79.20	A-
Los Angeles	Blue Line	7th Street / Metro Center Station	79.20	A-
Los Angeles	Red Line	Pershing Square Station	79.10	A-
Los Angeles	Red Line	Vermont / Sunset Station	72.10	A-
Los Angeles	Gold Line	Lincoln Heights / Cypress Park Station	72.00	A-
Los Angeles	Red Line	Hollywood / Vine Station	71.80	A-
Los Angeles	Red Line	Vermont / Santa Monica Station	69.10	A-
Los Angeles	Gold Line	Highland Park Station	69.50	B+
Los Angeles	Orange Line	North Hollywood Station Layover	68.40	B+
Los Angeles	Blue Line	San Pedro Station	68.10	B+
Los Angeles	Blue Line	Washington Station	67.80	B+
Los Angeles	Gold Line	Pico / Aliso Station	66.70	B+
Los Angeles	Gold Line	Little Tokyo / Arts District Station	72.00	В
Los Angeles	Blue Line	Vernon Station	67.60	В
Los Angeles	Gold Line	Indiana Station	66.50	В
Los Angeles	Blue Line	Pico Station	66.00	В
Los Angeles	Red Line	Union Station	66.00	В
Los Angeles	Gold Line	Union Station	66.00	В
Los Angeles	Orange Line	North Hollywood Station	65.40	В
Los Angeles	Red Line	North Hollywood Station	65.40	В
East Los Angeles	Gold Line	East LA Civic Center Station	64.20	В
Los Angeles	Red Line	Civic Center Station	63.90	В
Long Beach	Blue Line	PCH Station	63.63	В
Los Angeles	Red Line	Universal City Station	62.20	В
Lennox	Green Line	Hawthorne Station	62.20	В
Long Beach	Blue Line	Pacific Station	58.63	В
Long Beach	Blue Line	5th Street Station	58.13	В
Los Angeles	Orange Line	Canoga Station	57.70	В
Long Beach	Blue Line	1st Street Station	57.13	В
Long Beach	Blue Line	Anaheim Station	60.63	B-
Los Angeles	Gold Line	Southwest Museum Station	60.20	B-
Florence-Graham	Blue Line	Florence Station	60.10	B-
Los Angeles	Gold Line	Heritage Square / Arroyo Station	59.20	B-
Los Angeles	Orange Line	Reseda Station	58.80	B-

СІТУ	LINE	STATION	RAW SCORE	FINAL GRADE
East Los Angeles	Gold Line	Atlantic Station	58.70	B-
Florence-Graham	Blue Line	Slauson Station	58.60	B-
Los Angeles	Orange Line	Laurel Canyon Station	58.50	B-
Pasadena	Gold Line	Fillmore Station	56.83	B-
Los Angeles	Orange Line	Van Nuys Station	56.30	B-
Pasadena	Gold Line	Lake Station	56.03	B-
Long Beach	Blue Line	Long Beach Transit Mall	55.73	B-
Los Angeles	Blue Line	103rd Street Station	58.40	C+
Compton	Blue Line	Compton Station	57.40	C+
East Los Angeles	Gold Line	Maravilla Station	55.20	С
Pasadena	Gold Line	Memorial Park Station	54.13	С
Los Angeles	Green Line	Harbor Freeway Station	53.00	С
Los Angeles	Orange Line	Woodman Station	51.50	С
Hawthorne	Green Line	Redondo Beach Station	50.90	С
Pasadena	Gold Line	Del Mar Station	50.53	С
Los Angeles	Orange Line	De Soto Station	50.20	С
Los Angeles	Orange Line	Sepulveda Station	48.40	с
El Segundo	Green Line	El Segundo Station	48.40	С
Los Angeles	Orange Line	Warner Center Transit Hub Layover	47.20	с
Hawthorne	Green Line	Crenshaw Station	46.40	С
Los Angeles	Orange Line	Balboa Station	45.90	С
South Pasadena	Gold Line	Mission Station	51.30	C-
Los Angeles	Orange Line	Woodley Station	50.40	C-
West Athens	Green Line	Vermont Station	50.40	C-
Pasadena	Gold Line	Sierra Madre Villa Station	45.73	C-
Los Angeles	Orange Line	Pierce College Station	44.40	C-
Los Angeles	Green Line	Aviation Station (LAX Shuttle Connection)	42.90	C-
El Segundo	Green Line	Mariposa Station	42.70	C-
Los Angeles	Green Line	Avalon Station	49.40	D+
Lynwood	Green Line	Long Beach Station	48.53	D+
El Segundo	Green Line	Douglas Station	42.30	D+
Florence-Graham	Blue Line	Firestone Station	48.10	D
Los Angeles	Orange Line	Valley College Station	47.40	D
Willowbrook	Green Line	Imperial / Wilmington (Rosa Parks) Station	45.80	D
Willowbrook	Blue Line	Imperial / Wilmington (Rosa Parks) Station	45.80	D
Los Angeles	Orange Line	Tampa Station	42.40	D
Downey	Green Line	Lakewood Station	41.80	D
Pasadena	Gold Line	Allen Station	41.73	D
Long Beach	Blue Line	Willow Station	40.63	D
Norwalk	Green Line	Norwalk Station	40.20	D
Compton	Blue Line	Artesia Station	37.80	D
Compton	Blue Line	Del Amo Station	31.40	D
Long Beach	Blue Line	Wardlow Station	31.63	F