## REGIONAL ECONOMIC & DEMOGRAPHIC SNAPSHOT

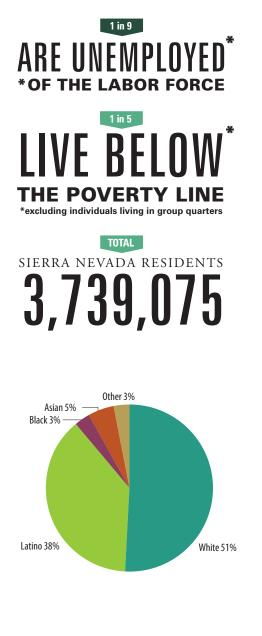
**SIERRA NEVAD** 



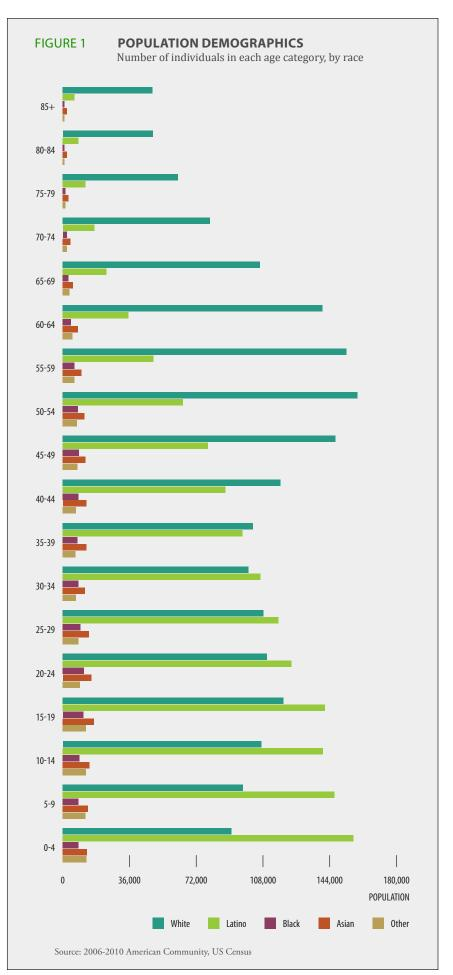
## Highlights:

50% of the White population is 45 and older, while 50% of the Latino population is younger than 25 (See Figure 1).

Unemployment in the region is consistently higher than the rest of California, with a 15% unemployment rate in 2010 (See Figure 5).

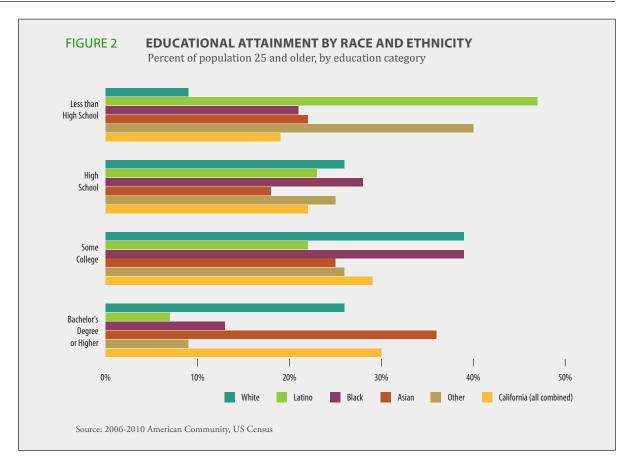


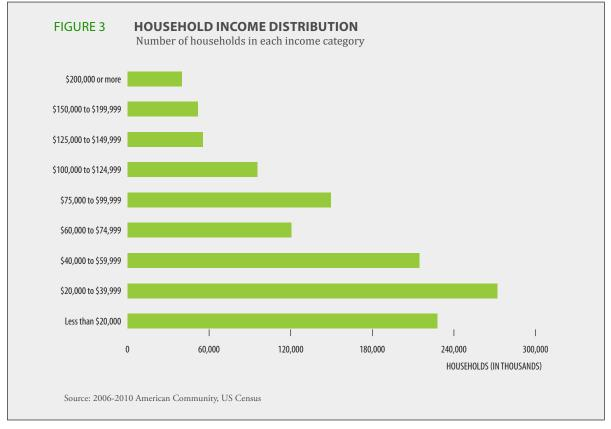




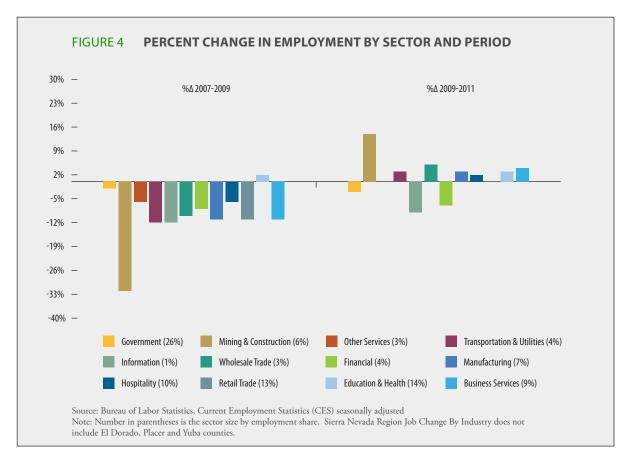
TO DOWNLOAD ALL 13 REGIONAL SNAPSHOTS, VISIT CAECONOMY.ORG/NEXT10

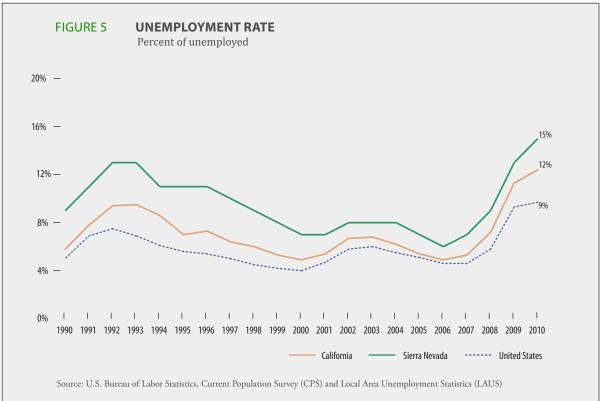




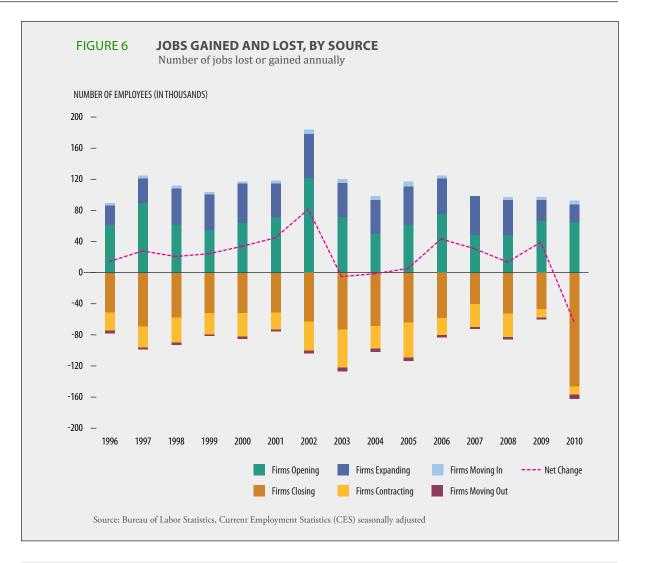












**HIGHLIGHTS** In each age group younger than 35, the majority of the population is Latino (See Figure 1).

In each age group 35 and older, the majority of the population is White (See Figure 1).

In 2010, the region lost 145,000 jobs as a result of firms closing down. Overall 65,000 jobs were lost, which is the largest decline in jobs between 1996 and 2010 (See Figure 6).

COUNTIES	Alpine	Fresno	Modoc	Sierra
	Amador	Kern	Mono	Tehama
	Butte	Lassen	Nevada	Tulare
	Calveras	Madera	Placer	Tuolomne
	El Dorado	Mariposa	Shasta	Yuba

TO DOWNLOAD ALL 13 REGIONAL SNAPSHOTS, VISIT CAECONOMY.ORG/NEXT10